
HVJB Range

The latest in the high voltage range offering enhanced flexibility over the choice of cables, entries and cable terminations. The HVJB can accept up to 4 phase connections either straight through or bottom entry only. The unit can accommodate up to three connectors per phase.

- Fault rated 50kA for 1.0 second
- DTS-01 deluge tested enclosure
- Suitable for low temperature applications
- Heavy duty machined hinges with lift off cover pad-lockable cover



11kV









Enclosure Ratings

Product Reference*	Width (mm)	Height (mm)	Depth (mm)	Power Rating @ T4 (W)**	Maximum Voltage (kV)	Maximum Current (A)	Maximum Conductor Size (mm²)	Maximum Ways	Weight (kg)
HVJB73(x-x)	650	950	300	259/129.5	11	980	1000***	3	70
HVJB83(x-x)	800	1250	300	346/173	11	980	1000	3	97
HVJB84(x-x)	800	1250	300	346/173	11	980	1000	4	97

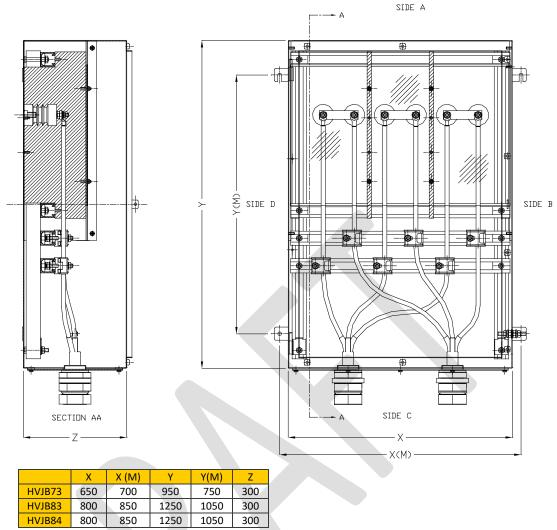
^{* (}x-x) demotes the number of connectors per phase, 1st position = top, 2nd position = bottom. For example: HVJB73(2-1) = 2 x conductors per phase top entry and 1 x conductor per phase bottom entry.

Standard Specifications

Enclosure Type	High Voltage			
Ingress Protection	IP66/67 to EN60529, Type 4X, DTS-01			
Impact Resistance	>7Nm			
Material	2mm 316L (EN 1.4404) Stainless Steel enclosure, silicone gasket and captive 316 stainless steel fasteners, 3mm 316L (EN 1.4404) Stainless Steel gland plates			
Ambient Temp Rating	-20°C to +40°C or -50°C to +55°C (other options available, refer to certificate)			
Maximum Terminations	3 conductors per phase in & 3 conductors per phase out			
No. of Gland Plates	Dependant upon configuration			
Crimp Lugs	6mm² to 1000mm²			
Earthing	Via studs on enclosure, door and gland plates			
Mounting	Via 3mm thick external mounting straps, slotted upper strap for ease of installation			
Certification				
Area Classification	Zone 1 & 21, Gas and Dust			
Type of Protection	Ex eb (Increased Safety), Ex tb (Dust Protected)			
Apparatus Coding	Ex eb IIC T4 Gb, Ex tb IIIC T70°C Db / Ex eb IIC T150°C Gb, Ex tb IIIC T110°C Db			
Certificate Number	CML 22UKEX3134X, CML 16ATEX3324X & IECEx CML16.0100X			

 $^{^{*}}$ Maximum power dissipation rating is determined by ambient temp range and T class: refer to certificates for more details.

^{***} For cables greater then 300mm², it is advisable to use the HVJB8 size enclosure.



Dimensions in mm

Options

ACH	Anti-condensation heater (dependent upon available internal dimensions)
EP	Electro-polished
RALxxxx	Epoxy powder coated (RAL colour to be specified)
BPG	Control cores terminal box mounted internally
MB	Mounting boss for eye bolts
LT	Low temperature version, certified for down to -65°C ambient

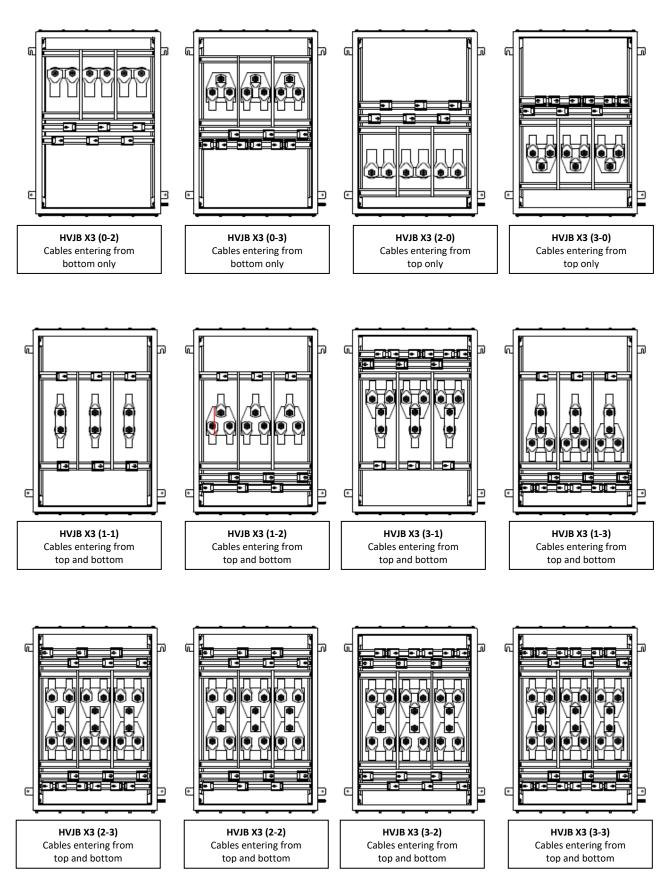
Add the required suffix to the product reference.

Example: HVJB73(0-3)BPG = HVJB 7, 3- way with 3 entries in bottom and internal terminal box

Accessories

EABDM2010SS	M20 Breather drain
EABDM2510SS	M25 Breather drain
FBM12EEMS***	M12 Lifting Eye bolts in mild steel, Note: Requires MB suffix option listed above
FBM16EEMS***	M16 Lifting Eye bolts in mild steel, Note: Requires MB suffix option listed above

^{***} Stainless steel lifting eye bolts also available, contact sales for information



- * X represents box size 7 or 8.
- ** HVJB 84 4 way arrangements also available.